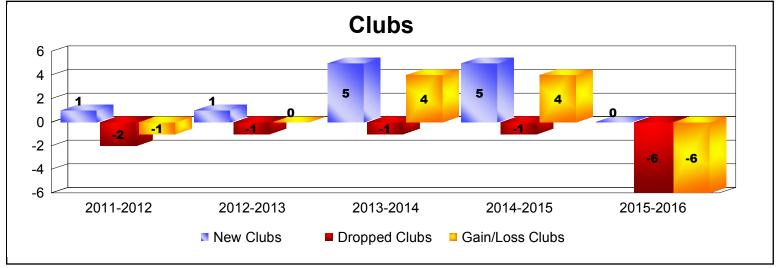
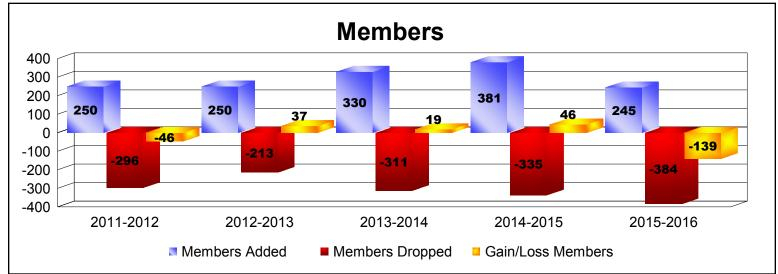
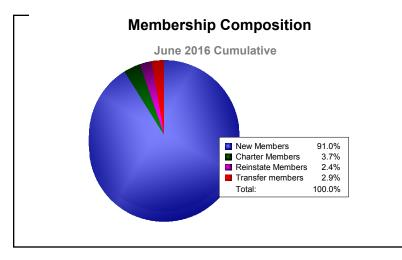
District 2 X3

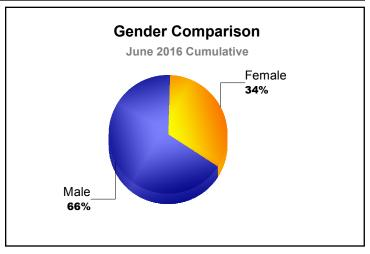
As of June 2016 Cumulative

Year	New Clubs	Dropped Clubs	Gain/ Loss Clubs	New Members	Charter Members	Reinstate Members	Transfer Members	Total Member Added	Total Members Dropped	Gain/ Loss Members
2011-2012	1	-2	-1	207	26	12	5	250	-296	-46
2012-2013	1	-1	0	204	27	5	14	250	-213	37
2013-2014	5	-1	4	164	157	6	3	330	-311	19
2014-2015	5	-1	4	229	126	12	14	381	-335	46
2015-2016	0	-6	-6	223	9	6	7	245	-384	-139
Average	2	-2	0	205	69	8	9	291	-308	-17









MBR0065 Page 1 of 1 9/15/2016 10:40:56AM